

When you want more

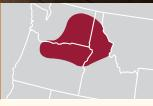






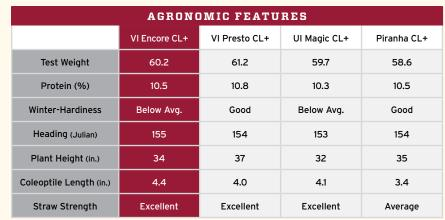


VI Encore CL+

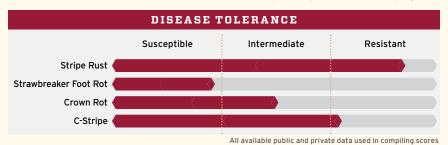


ADAPTATION

	YIELD	
	BU/AC ♦ VI Encore CL+ ♦ Trial Avg. MEAN ▶	
2-Year WSU < 12"	45 41	110% of mean
3-Year WSU 12-16"	78	101% of mean
2-Year WSU 12-16"	87	100% of mean
3-Year OSU Int. Rain	100	101% of mean
3-Year WSU > 20"	103	102% of mean
2023 WSU Irrigated	136	108% of mean



All available public and private data used in compiling scores



END-USE QUALITY				
Overall Quality	Baking Quality	Flour Protein	Milling Quality	
Desirable	Desirable	Acceptable	Desirable	

Data obtained from the LCS and U of I Quality Laboratories



Bailey Jenks, PNW Regional Commercial Manager

് 509.520.5661 ■Bailey.Jenks@Limagrain.com

VarsityIdaho.com

